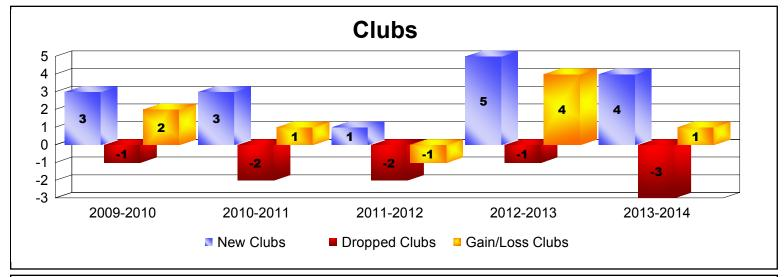
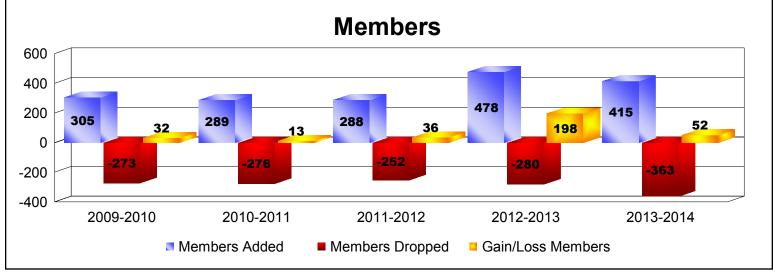
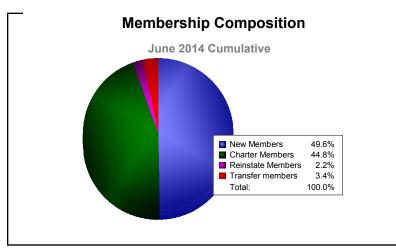
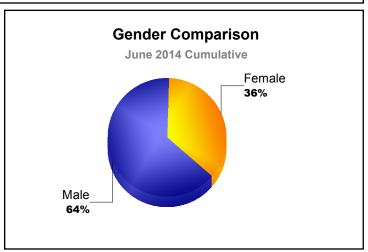
District 308 A1 As of June 2014 Cumulative

Year	New Clubs	Dropped Clubs	Gain/ Loss Clubs	New Members	Charter Members	Reinstate Members	Transfer Members	Total Member Added	Total Members Dropped	Gain/ Loss Members
2009-2010	3	-1	2	199	64	36	6	305	-273	32
2010-2011	3	-2	1	183	68	24	14	289	-276	13
2011-2012	1	-2	-1	229	35	14	10	288	-252	36
2012-2013	5	-1	4	241	128	86	23	478	-280	198
2013-2014	4	-3	1	206	186	9	14	415	-363	52
Average	3	-2	1	212	96	34	13	355	-289	66









MBR0065 Page 1 of 1 9/2/2014 12:30:15PM